

Tent Camping Guide

A 101 Guide for Beginner Campers

Created by the Vista Recreation Team



Packing & Storing Supplies to the Campsite

- Plastic containers/bins labeled for different type of supplies to keep organized and for storing.
- Bring two ice chests: 1 for loose ice that may melt and the other with frozen goods and ice packs.
- Reusable cooler bags are another great option to keep food separated and cool.
- Bucket with campfire essentials inside and tools (more in campfire section)
- Bring Water! You can never have enough.







Campfire Essentials

- Gas stove
- Two-burner Camp Stove
- Propane Stove or Grill, Flat Top or Hot Plate (bring extra propane)
- Butane Camp Stove with Butane Canisters
- BBQ Briquettes
- Lighter or Matches
- Fire Starter Log
- Grill Grate
- Axe
- Firewood (purchase locally or at the campground)
- Shovel
- Fire Extinguisher



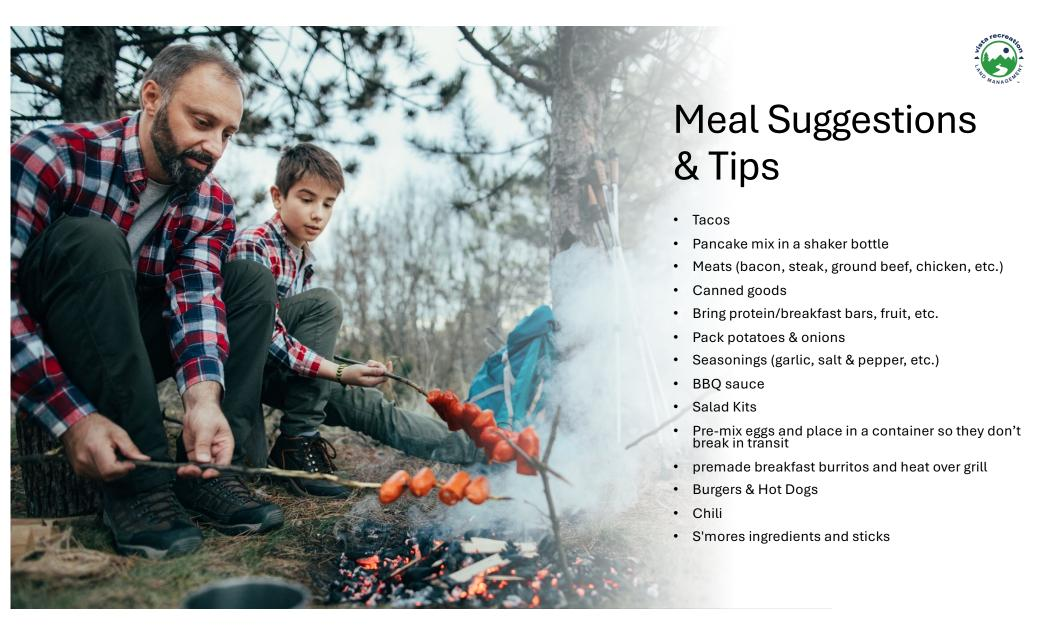


Utensils and Cooking Essentials



- Knife for cutting vegetables
- Spatula
- Metal Spoon
- Long Handle BBQ Fork or Tongs
- Can Opener
- Wooden Spoon
- Disposable eating utensils, cups, plates; or, metal plates and cups to reuse
- Trash Bags
- Cooking Spray or Oil
- Napkins and Pot Holders
- Skewers for hot dogs or smores
- Foil
- Foil Trays
- Pots/Pans: Dutch Oven, Cast Iron Pans/Skillets; Disposable Aluminum Dutch Oven Liners; Saucepan


Tip: Consider purchasing your pots and utensils from a thrift store to avoid bringing your nicer home kitchen items. Also, an omnia oven is great for camping!



How to Properly Store Food While Camping

- Never store food in your tent! Keeping food in your tent will attract unwanted animals and critters into your safe space.
- Make sure to store food in the bear box or store in the car (if instructed to do so by your Camp Host).
- Another option to store food can be to place food in sealable containers and tie up in a tree high enough so animals can't get to them, or use a creek or river to keep things cold (more common for primitive camping where storage lockers are not available).
- Plan to bring sealable containers/bins for your supplies (food, utensils, bedding, etc.). This will help keep things organized and in place during transit.





Tips for Setting Up Camp and Cleaning:

Setting Up Camp

- Pop-up canopies can provide extra shade during the day or coverage from rain.
- Make sure to bring a ground tarp to place under the tent as a barrier from the soil or insects.

Cleaning:

- A dustpan and broom are essential for sweeping out the tent to keep it clean inside
- An outdoor rug, placed outside the entrance to the tent, will help keep debris from inside the tent.
- Make sure to bring plenty of trash bags!
- A small battery-operated vacuum is a great option to help keep your sleeping space clean and tidy.
- Plastic bags and a W.A.G. bag are great to consider for disposal of personal waste.
- Make sure to bring toilet paper and hand sanitizer/wipes.



Toiletries

- Bring what you use at home but place in travel containers (soap, sanitizer, toothbrush & toothpaste, wipes, shampoo & conditioner)
- Bandana
- Shower Shoes
- Sanitizer Wipes
- Dish & Hand Soap
- Dry Shampoo (if showers are not available)





Comfortable Sleeping Essentials:

Air Mattress

Sleeping Bags

Blow up Sleeping Bag Mats provide extra support

Pillows

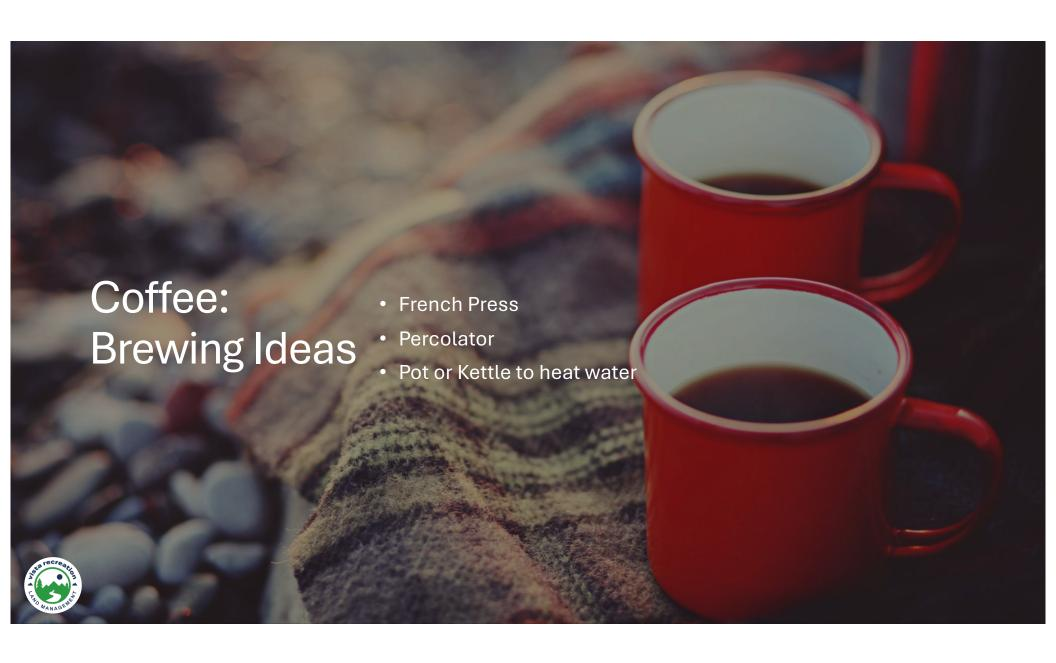
Blankets

Traveling light? A stuff sack with a sweatshirt inside can double as a pillow.

Cots if you prefer to sleep off the ground

Air Mattress and Blankets in the bed of a truck with camper shell





Entertainment

- Cards
- Cornhole
- Board Games
- Volleyball
- Dominoes
- Lawn Games
- Frisbee
- Books on finding different plants, bugs, & animal species
- Badminton
- Chess
- Laser Tags
- Bikes
- Fire pit talks and stories









Lighting & Power

- Radio
- Lantern
- Flashlights
- Extension Cords (if on an electric site)
- Solar Lights
- Generator for any electrical equipment
- Battery-Operated Fan
- Battery-Operated Air Pump
- Solar Power Charger



Don't Forget Essentials! Misc. Items:

- To stay warm and handling harsh elements: scarf, jacket, beanie, warm socks, extra socks, rain jacket, poncho, and coat
- Rope
- Folding Chairs
- Plenty of Water!
- Bug Spray
- Sunscreen
- · Pocket Knife,
- Fishing Gear (if camping near water)

- Water Toys and Life Jackets
- Shovel
- Tylenol or Ibuprofen
- First Aid Kit
- Dish Sponge/Scrub and Soap
- Hammock
- Hand towels
- Map
- Quick-Dry Towel



